


SLR in 7.5 Years - trying a ,forecast' 😳



Galileo retro panel



Georg Kirchner, Michael Steindorfer, Franz Koidl, Peiyuan Wang Space Research Institute Graz, Austrian Academy of Sciences



Why **7.5** years ???

Well, we could not decide if this ,forecast' should be

- => for the next 5 years; or even
- => for the next 10 years

In such a case: Always use the average => 7.5 years ③

And in any case: "Same as for weather forecasts: NO GUARANTEE !"

(just my personal opinion)



Let us start with the CONCLUSIONS $\ensuremath{\textcircled{}}$

In several years, we can expect SLR stations like this:

- Modular design; extended use of COTS => significant cost reduction;
 - can be a standard SLR station, or e.g. a miniSLR station (Stuttgart)
 - This would allow a significant denser SLR network / more stations
- Routine [sub-] mm SLR with < 100 kHz to > 1 MHz, up to GEOs
- Same 10 ps laser used for Space Debris Laser Ranging (20 40 W !!!)
- Laser(s) mounted on telescope; silicon and InGaAsP SPADS as standard
- SLR at 532 and / or 1064 nm; includes LC recording for Attitude / motion
- Automatic / autonomous operation (with some minimum human backup ?)
- Add-ons, like LIDAR for cloud detection; atmosphere recording etc.

ÖAW (IWF 100 kHz, 1 MHz, xx MHz SLR ? Example: IPG Laser Unit

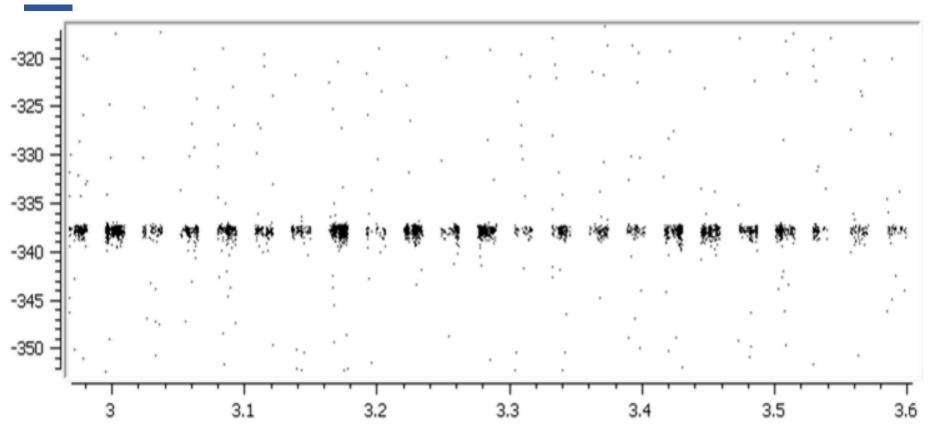


Example: YLPP-25-1-50 R; IPG Photonics; Fiber laser Head: 1.5 kg; 216 x 70 x 65 mm; Control Unit: 580 x 448 x 132 mm

50 kHz - 2 MHz rep rate < 3 ps pulse width $25 \,\mu J$ / shot 25 W @ 1 MHz Needs water cooling M²: 1.2 typ (< 1.4) 1030 nm / 515 nm The price: ≈60 k € Demo unit tested: With 8 µJ per shot => 1% ret from GNSS (giving 10 k returns / sec !!!) BUT: Too large BW for SLR



MHz tests in Graz: Preliminary results



- First test results with 1 MHz (500 kHz due to burst mode)
- At 1 MHz: <8 µJ/shot: still >1% return quote from GNSS satellite
- But again: Too large bandwidth for SLR

ÖAW (IWF 100 kHz, 1 MHz, xx MHz SLR ? Another example: Sirius (SPARK)



Example: SPARK: Sirius Fiber laser Head: 16 kg; 464 x 290 x 118 mm; Control Unit: 12 kg; 19" / 3U Single pulse to - 1 MHz

- < 10 ps pulse width
- \approx 100 μJ / shot (50 kHz)
- > 5 W @ 1064 nm

M²: 1.2

Needs water cooling

The price: ≈70 k €

With a 70 mm Transmit: Eye safe only after > 60 km ⊗



1 MHz SLR: The Detector Unit

- Use of a standard / gated detector (e.g. C-SPAD) is difficult:
 - Gating with rates higher than e.g. 50 kHz causes high noise, and additional emission of photons; a C-SPAD then looks more like an LED ☺
- Instead: Use a SPAD in free running mode (as used in photon counting modules);
 - Active quenching: > 1 MHz (linear counting) (up to 30 MHz: Non-Linearity)
 - Add separate gate AFTER SPAD output => gate the pulses for Event Timer
 - Add additional gate to block too short intervals between noise and signal
- Use a low noise SPAD (e.g. SAP500, or MPD); add Time Walk compensation:
 - Not easy to avoid multi-photons from LEOs, even with 25 µJ / pulse
- At laser rep rates of > 10 kHz: Continuous overlap (laser pulses <> echoes):
 - Use ,burst mode' to avoid this continuous overlap: e.g. for LEOs / 800 km:
 - @ 1 MHz => fire 5000 shots, than detect echoes for 5 ms; and so on ...



Choice of Wavelength(s)

Wavelength selection:

- 532 nm will remain for longer time still, but:
- 1064 nm (and others) are knocking on the door
- Most probably: Stations might implement BOTH wavelengths (for ease of switch)



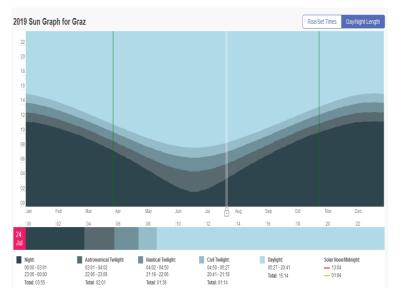
1550 nm: Most likely NOT:

- \Rightarrow It is NOT REALLY eyesafe;
- \Rightarrow Just one order higher MPE

Example of a 2-wavelengths setup: 532 & 1064 nm space debris laser in Graz

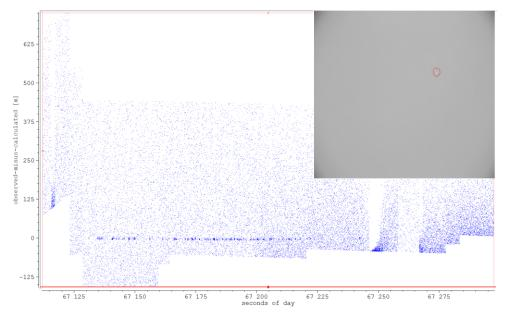


Space Debris Laser Ranging - SDLR



- Now limited to terminator period
- First daylight SDLR successful
- Should be routine in 7.5 years \odot
- Also night time / blind tracking
- Much better CPFs / TLE ...

- At least small SDLR networks needed in future (weather, fast data delivery and POD for selected targets / conjunction warnings)
- Should allow fast network reaction in case of conjunction forecasts





Modularity

Nowadays - and even more in future - most items can be COTS units:

- Laser, with complete transmit telescopes, all mounted on telescope, including cloud LIDAR, energy control etc.
- Mount & Receive Telescope, including control software
- Detector units, with compensated digital outputs, for mm SLR and SDLR; complete detection packages
- Event Timers with ps accuracy, Time & Frequency receivers
- Add-on units: Meteorology, ADS-B units etc.

• Anything else where you would need a soldering iron ?



Calibration

- Many SLR stations are using WRONG CAL targets for (sub) mm SLR:
 - Too far away => difficult to prove "400 m ± 0.1 mm"
 - Nobody takes care about the atmosphere at the 400 m target
 - Targets and station are placed on different soil => moving with seasons, day/night, humidity etc.....HAS BEEN PROVED ALREADY
- Instead, mount / invariant point should be fixed together:
 - CAL target on same pillar, or directly mounted on telescope (for rare reference (geometric) CALs only) => routine CALs then via fiber)



THANK YOU !

In 7.5 years, I hope to see all these forecasts from my favorite observer position \odot











Thank you !

http://www.youtube.com/watch?v=5o6OtPJKRJ8 Video of Graz SLR station ranging to ILRS satellites